CB-010 ANTLER Phase 1 trial: Results from dose escalation phase

Allogeneic anti-CD19 CAR-T cell with a PD-1 knockout for r/r B cell non-Hodgkin lymphoma (B-NHL)

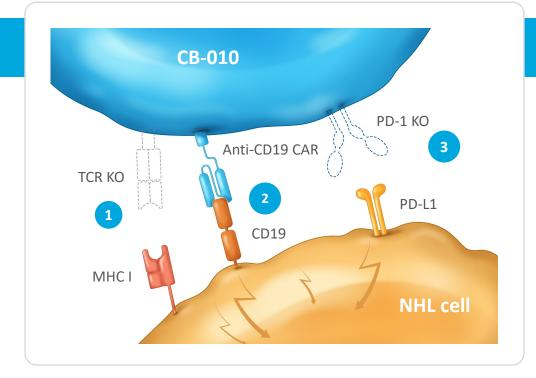
April 20, 2024

iwCAR-T meeting (Miami, FL)

Loretta J. Nastoupil, MD

MD Anderson Cancer Center Houston, TX

CB-010 has a PD-1 KO designed to reduce CAR-T cell exhaustion



Armored with 3 genome edits

- TRAC gene knockout (KO)
 - Eliminates TCR expression, reduces GvHD risk
- Anti-CD19 CAR site-specific insertion into *TRAC* locus
 - Eliminates random integration, targets tumor antigen
- PD-1 KO for enhanced antitumor activity
 - Reduces CAR-T cell exhaustion
 - Potentially contributes to initial tumor debulking

1st CAR-T in the clinic with
 checkpoint disruption via
 PD-1 KO¹

- Cas9 chRDNA editing for
 reduced off-target editing and
 enhanced genomic integrity
- Anti-CD19 scFv FMC63 with a 4-1BB costimulatory domain

CAR: chimeric antigen receptor; KO: knockout; CD: cluster of differentiation; chRDNA: CRISPR hybrid RNA-DNA; CRISPR: clustered regularly interspaced short palindromic repeats; PD-1: programmed cell death protein 1; TCR: T cell receptor; *TRAC*: T cell receptor alpha constant; scFv: single-chain variable fragment

¹ To Caribou's knowledge.

CB-010 ANTLER Phase 1 trial: Dose escalation complete and enrolling 2L LBCL patients in dose expansion

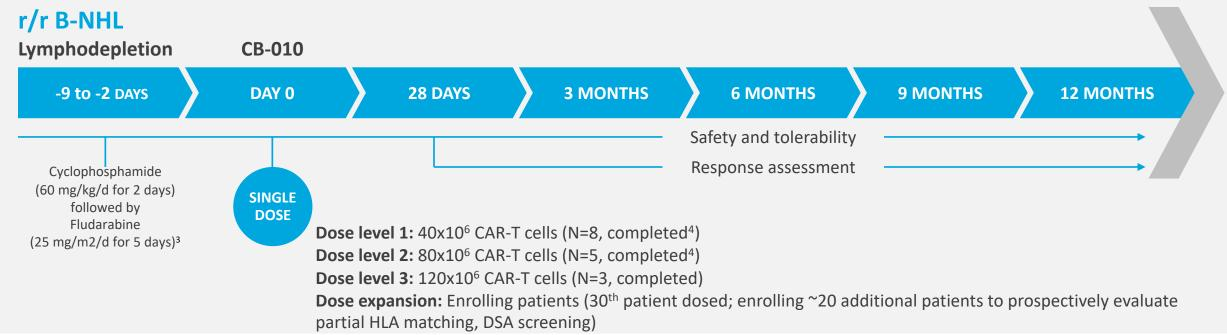
Part A: 3+3 dose escalation – completed (N=16)

- Eligibility: aggressive r/r B-NHL¹ with ≥2 prior lines of chemoimmunotherapy or primary refractory
- Exclusion: prior CD19-targeted therapy



Part B: dose expansion – enrolling

- Eligibility: 2nd line LBCL²
- Exclusion: prior CD19-targeted therapy
- Objective: tumor response, RP2D



NCT04637763

DSA: donor specific antibody; HLA: human leukocyte antigen

¹ Subtypes include: DLBCL, HGBL, tFL, PMBCL, FL, MZL, MCL (Note, FL subtype is aggressively behaving, with POD24 (high risk))

² LBCL subtypes include: DLBCL, HGBL, PMBCL, tFL

³ Clin Cancer Res. 2011 July 1; 17(13): 4550–4557. doi:10.1158/1078-0432.CCR-11-0116

⁴ Includes 2 backfill patients at dose level 1 and 2 backfill patients at dose level 2

ANTLER dose escalation: baseline and disease characteristics

Characteristics	Total (N=16)	
Median age, years (range)	66 (55-82)	
Male, n (%) 14 (88)		
ECOG performance status, n (%)		
0	6 (38)	
1	10 (62)	
Time since first diagnosis, years		
Median (range)	2.4 (0.2-16.4)	
Non-Hodgkin lymphoma subtype, n (%)		
LBCL	10 (63)	
DLBCL	7 (44)	
HGBL	2 (13)	
PMBCL	1 (6)	
Other B-NHL	6 (38)	
MCL	3 (19)	
FL ¹	2 (13)	
MZL	1 (6)	
CD19+ disease, n (%)	16 (100)	
Prior systemic therapies, median number (range) ²	2 (1-8)	

DLBCL: diffuse large B cell lymphoma; FL: follicular lymphoma; HGBL: high-grade B cell lymphoma; MCL: mantle cell lymphoma; MZL: marginal zone lymphoma;

PMBCL: primary mediastinal large B cell lymphoma

¹ Aggressively behaving, with POD24 (high risk)

CB-010 has generally well-tolerated safety profile (N=16)

No DLTs at dose level 2 or dose level 3, no Grade 3+ CRS, no GvHD observed

AEs of special	ANTLER dose escalation (N=16)			
interest	CRS	ICANS ¹	Infections ^{2, 3}	
Any grade, N (%)	7 (44%)	4 (25%)	7 (44%)	
Grade 1	4 (25%)	2 (13%)	2 (13%)	
Grade 2	3 (19%)	-	4 (25%)	
Grade 3	-	1 (6%)	1 (6%) ³	
Grade 4	-	1 (6%)	-	
Median time to onset, days (range)	3.5 (1,7)	7.5 (5,10)	27.0 (0, 279)	
Median duration, days (range)	3.0 (1,9)	2.0 (1,34)	14.0 (2,63)	

	CRS Gr 3+	ICANS Gr 3+	Infections Gr 3+
CB-010 ANTLER Phase 1	0%	13%	6%
Kymriah Phase 2 ⁴	23%	15%	41%
Yescarta Phase 1/2 ⁵	13%	31%	29%
Breyanzi Phase 1 ⁶	4%	12%	23%

AE: adverse event; CRS: cytokine release syndrome; DLT: dose-limiting toxicity; GvHD: graft-versus-host disease; ICANS: immune effector cell—associated neurotoxicity syndrome; TEAE: treatment-emergent adverse event

¹ Four total events, 2 Grade 1; 2 Grade 3+ at dose level 1, both with complete resolution of symptoms with supportive care.

² Infection events reported were on or after CB-010 infusion, with highest grade reported per patient.

³ Grade 3 cellulitis (right antecubital) occurred after CB-010 infusion and was unrelated to CB-010 per the investigator.

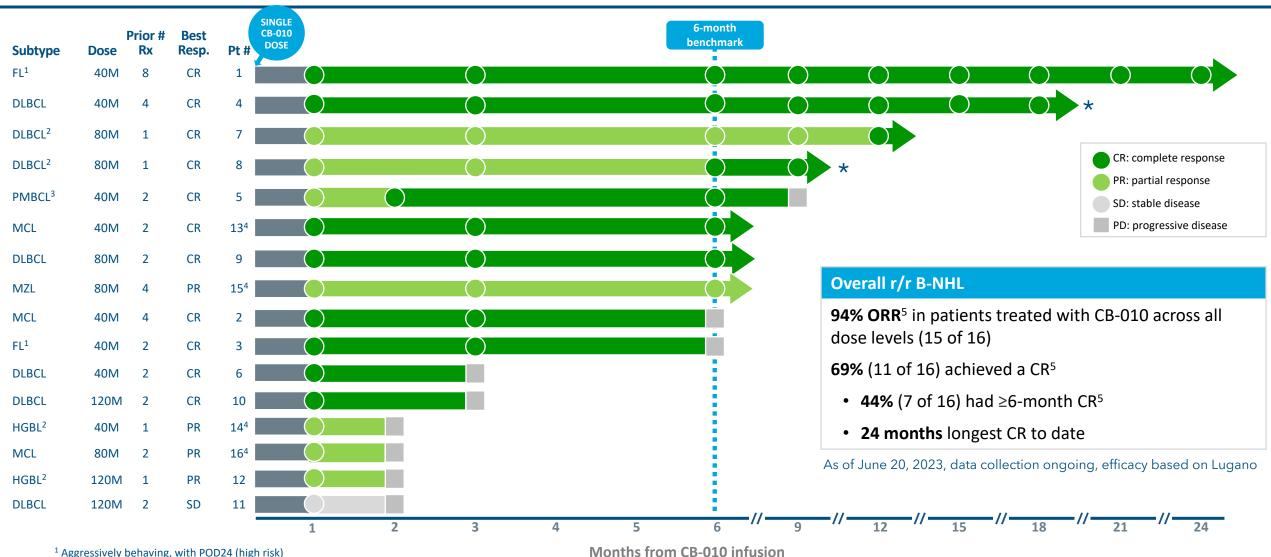
⁴ Kymriah: USPI, NCT02445248, Schuster NEJM 2019, N=111

⁵ Yescarta: USPI, NCT02348216, N=101

⁶ Breyanzi: USPI, NCT02631044, N=192 As of May 4, 2023 data cutoff date

CB-010 ANTLER dose escalation efficacy assessment (N=16)

Overall depth and duration of response



¹ Aggressively behaving, with POD24 (high risk)

² Primary refractory disease

³ Patient 5's 3-month scan conducted on day 63 post CB-010 as per investigator's discretion

⁴ Patients 13-16 are backfill patients at 40M and 80M

⁵ Certain patients converted from a CR or PR to PD at various assessment time points as indicated in the chart above

^{*} Update on patient 4 presented at LLM congress (CR ongoing thru month 21) and patient 8 presented at EU CAR-T congress (CR ongoing thru month 15)

Subgroup efficacy profile supports 2L LBCL clinical development

	r/r B-NHL	r/r LBCL ²	2L LBCL ³
Endpoints N, (%)	All patients (N=16)	Subgroup (N=10)	Subgroup (N=4)
Overall response rate (ORR) ¹	15 (94%)	9 (90%)	4 (100%)
Complete response (CR) rate ¹	11 (69%)	7 (70%)	2 (50%)
≥6-month CR rate ¹	7 (44%)	5 (50%)	2 (50%)
CR at longest duration to date	24 months	18 months	12 months ⁴

¹ Certain patients converted from a CR or partial response (PR) to progressive disease (PD) at various assessment time points.

² Subgroup includes patient #4, 5, 6, 7, 8, 9, 10, 11, 12, and 14.

³ Four primary refractory patients were enrolled in dose escalation. Subgroup includes patient #7, 8, 12, and 14.

⁴ Patient #7 had a CR at 12 months, which converted from PR at the prior efficacy assessment.

Patient #8 case report (primary refractory DLBCL patient)



Age	Sex	Race	Ethnicity	Height	Weight	вмі	BSA
66	Male	Asian	Not Hispanic or Latino	162.6 cm	73.2 kg	28.5 kg/m ²	1.79 m ²

Medical history and disease characteristics

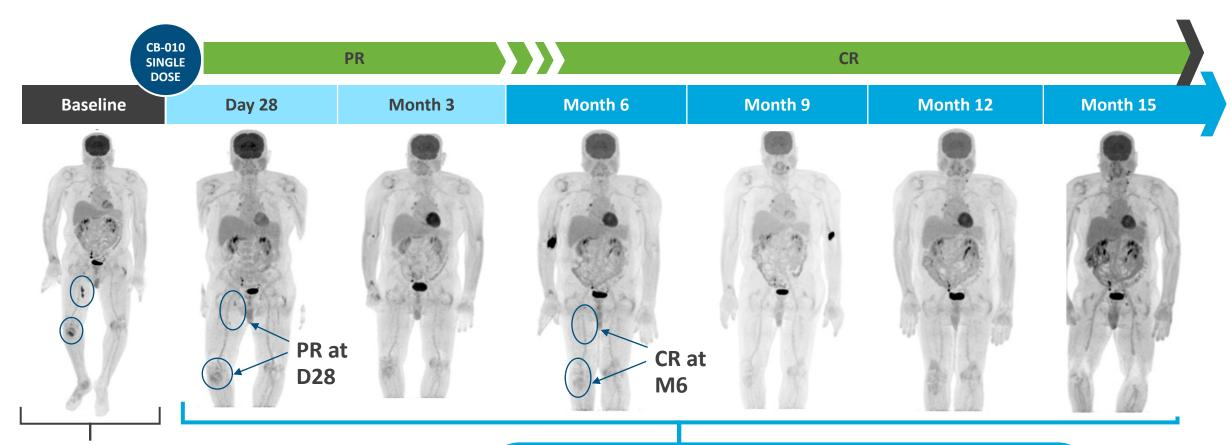
Tumor subtype	DLBCL
Stage at screening	IV
Years since diagnosis	1 (March 2022)
Prior lines anti-cancer therapy	1 R-CHOP (Mar-Jun 2022)
	Primary refractory w/ biopsy-confirmed disease progression July 2022

Relevant past medical history:

- Hyperglycemia
- Hypertension
- Gastroesophageal reflux
- Hyperlipidemia
- Anemia
- Thrombocytopenia

DLBCL confirmed per local pathology report, CD19+ at the time of enrollment in ANTLER trial (Sep 2022)

Patient #8: PR to CR conversion at month 6 with ongoing CR through month 15 (80M CB-010 dose)

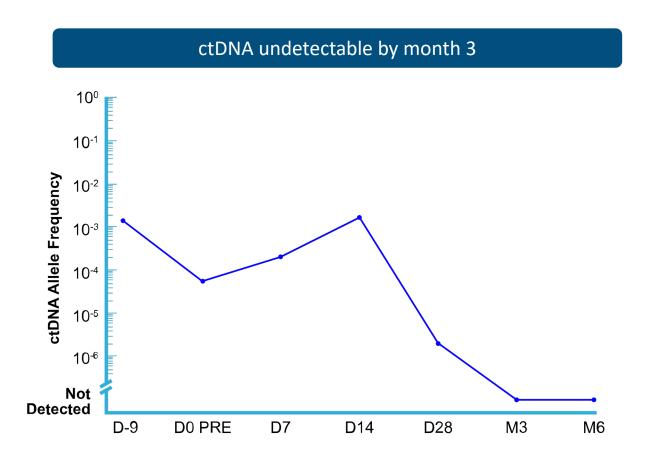


4 EXTRANODAL LOCATIONS AT BASELINE (PET/CT)

2 target lesions: right upper and mid medial thigh (skin)2 non-target lesions: right thigh soft tissue, proximal right tibia

PR to CR conversion at month 6 per Lugano criteria

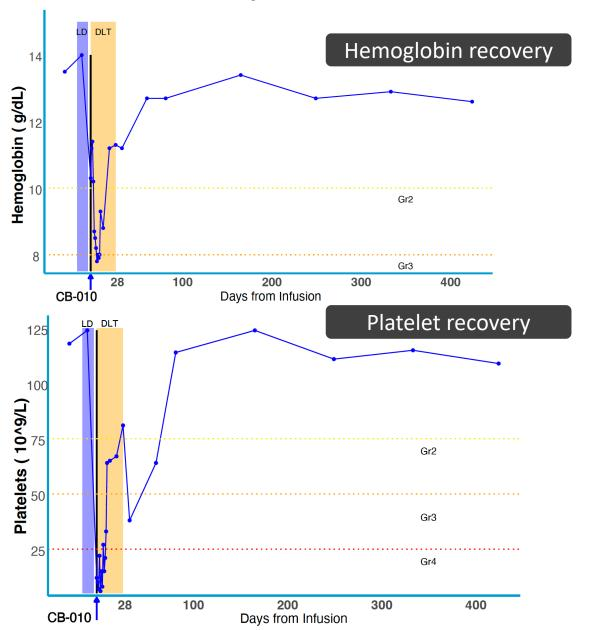
Patient #8: Robust CAR-T cell expansion observed at day 10 with ctDNA undetectable by month 3

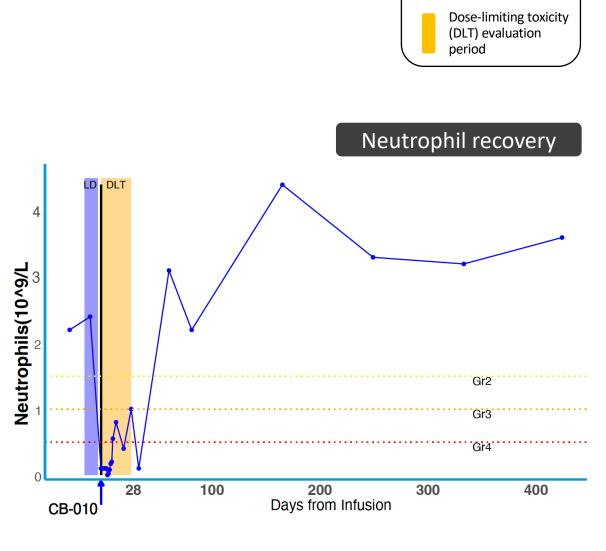


CAR-T cell expansion observed at Day 10 in the peripheral blood

Patient #8: safety and cytopenia recovery

No GvHD, ICANS, or infections observed with Grade 1 CRS days 4-7





Lymphodepletion (LD) period

ANTLER CB-010 summary and next steps

- CB-010, the first allogeneic CD19-directed CAR-T with a PD-1 knockout, demonstrated promising safety and efficacy in patients with r/r B-NHL in dose escalation (N=16)
- CB-010 was generally well tolerated with adverse events consistent with anti-CD19 CAR-T cells
 - No GvHD occurred
 - One DLT (Grade 3 ICANS that resolved in ~39 hours) occurred at DL1 (40 x 10⁶ CAR-T cells)
 - No DLTs occurred at DL2 (80 x 10⁶ CAR-T cells) and DL3 (120 x 10⁶ CAR-T cells)
- 94% ORR, 69% CR rate, and 44% CR rate at ≥6 months observed
- Durable CRs were achieved after a single dose of CB-010
 - Longest duration of response in patient #1, with ongoing CR through Month 24
 - PR to CR conversions observed in 3 patients with LBCL
- Enrollment of 2L LBCL patients ongoing in dose expansion with initial dose expansion data to be presented at upcoming medical congress (2Q2024)

CB-010 was granted Regenerative Medicine Advanced Therapy (RMAT), Fast Track, and Orphan Drug designations by the FDA in 2022